### **UNITED STATES** SECURITIES AND EXCHANGE COMMISSION

Washington, D.C. 20549

#### FORM 8-K

**CURRENT REPORT** Pursuant to Section 13 or 15(d) of the Securities Exchange Act of 1934

Date of Report (date of earliest event reported): May 14, 2024

# DRIL-QUIP, INC. (Exact name of registrant as specified in its charter)

Delaware (State or other jurisdiction of incorporation)	001-13439 (Commission File Number)	74-2162088 (I.R.S. Employer Identification No.)
2050 West Sam Houston Houston, (Address of principal	Texas	77042 (Zip Code)
Registrant's	s telephone number, including area code: (713)	939-7711
Check the appropriate box below if the Form 8-K fili following provisions ( <i>see</i> General Instruction A.2):	ng is intended to simultaneously satisfy the filing	obligation of the registrant under any of the
☑ Written communications pursuant to Rule 425	under the Securities Act (17 CFR 230.425)	
☐ Soliciting material pursuant to Rule 14a-12 und	der the Exchange Act (17 CFR 240.14a-12)	
☐ Pre-commencement communications pursuant	to Rule 14d-2(b) under the Exchange Act (17 CF)	R 240.14d-2(b))
☐ Pre-commencement communications pursuant	to Rule 13e-4(c) under the Exchange Act (17 CFI	R 240.13e-4(c))
Securities registered pursuant to Section 12(b) of the	Act:	
Title of each class	Trading symbol(s)	Name of each exchange on which registered
Common Stock, \$.01 par value per share	DRQ	New York Stock Exchange
Indicate by check mark whether the registrant is an echapter) or Rule 12b-2 of the Securities Exchange Ad		of the Securities Act of 1933 (§230.405 of this
		Emerging growth company
If an emerging growth company, indicate by check m new or revised financial accounting standards provid	S	1 115

#### Item 7.01 Regulation FD Disclosure.

Dril-Quip, Inc. ("Dril-Quip") and Innovex Downhole Solutions, Inc. ("Innovex") provided supplemental information regarding the proposed business combination between Dril-Quip and Innovex in a joint investor presentation published to their respective websites. A copy of the joint investor presentation is attached as Exhibit 99.1 hereto and is incorporated herein by reference.

The information furnished pursuant to Item 7.01, including Exhibit 99.1, shall not be deemed to be "filed" for purposes of Section 18 of the Securities Exchange Act of 1934, as amended, shall not otherwise be subject to the liabilities of that section and shall not be deemed incorporated by reference in any filing under the Securities Act of 1933, as amended, unless specifically identified therein as being incorporated therein by reference. The furnishing of these slides is not intended to constitute a representation that such information is required by Regulation FD or that the materials they contain include material information that is not otherwise publicly available.

#### Item 8.01 Other Events.

To the extent required, the information included in Item 7.01 of this Current Report on Form 8-K is incorporated by reference into this Item 8.01.

#### Important Information for Stockholders

In connection with the proposed merger of Dril-Quip and Innovex, Dril-Quip has filed with the Securities and Exchange Commission (the "SEC") a registration statement on Form S-4 (the "Registration Statement") that included a proxy statement/prospectus (the "Proxy Statement/Prospectus"). The information in the Registration Statement is not complete and may be changed. Dril-Quip may file other relevant documents with the SEC regarding the proposed merger. This document is not a substitute for the Proxy Statement/Prospectus or Registration Statement or any other document that Dril-Quip may file with the SEC. After the Registration Statement is declared effective, the Proxy Statement/Prospectus will be mailed to the stockholders of Dril-Quip in connection with Dril-Quip's solicitation of proxies for the vote of Dril-Quip stockholders in connection with the proposed merger and other matters as described in such Proxy Statement/Prospectus, and will serve as the prospectus relating to the offer of the securities to be issued to certain of Innovex's securityholders in connection with the completion of the proposed merger. STOCKHOLDERS ARE URGED TO CAREFULLY READ THE REGISTRATION STATEMENT, PROXY STATEMENT/PROSPECTUS (INCLUDING ALL AMENDMENTS AND SUPPLEMENTS THERETO) AND OTHER RELEVANT DOCUMENTS THAT MAY BE FILED BY DRIL-QUIP WITH THE SEC IN THEIR ENTIRETY BECAUSE THEY CONTAIN OR WILL CONTAIN IMPORTANT INFORMATION ABOUT THE PROPOSED MERGER. Such stockholders can obtain free copies of the Registration Statement and Proxy Statement/Prospectus and other documents containing important information about Dril-Quip, Innovex and the proposed merger, once such documents are filed with the SEC through the website maintained by the SEC at http://www.sec.gov. Additional information is available on Dril-Quip's website, www.dril-quip.com.

#### No Offer or Solicitation

This communication is not intended to and shall not constitute an offer to buy or sell or the solicitation of an offer to buy or sell any securities, or a solicitation of any vote or approval, nor shall there be any sale of securities in any jurisdiction in which such offer, solicitation or sale would be unlawful prior to registration or qualification under the securities laws of any such jurisdiction. No offering of securities shall be made, except by means of a prospectus meeting the requirements of Section 10 of the Securities Act.

#### Participants in the Solicitation

Dril-Quip and its directors and executive officers may be deemed to be participants in the solicitation of proxies from stockholders in connection with the proposed merger. Information about Dril-Quip's directors and executive officers including a description of their interests in Dril-Quip is included in Dril-Quip's most recent Annual Report on Form 10-K (the "Annual Report"), including any information incorporated therein by reference, as filed with the SEC. To the extent that holdings of Dril-Quip's securities have changed from the amounts reported in the Annual Report, such changes have been or will be reflected on Statements of Changes in Beneficial Ownership on Form 4 filed with the SEC. Additional information regarding these persons and their interests in the proposed merger is included in the Proxy Statement/Prospectus and other relevant materials to be filed with the SEC relating to the proposed merger. These documents can be obtained free of charge from the sources indicated above. Innovex and its directors and executive officers may be deemed to be participants in the solicitation of proxies from Dril-Quip stockholders in connection with the proposed merger. A list of the names of such directors and executive officers and information regarding their interests in the proposed merger is or will be included in the Proxy Statement/Prospectus and other relevant materials to be filed with the SEC relating to the proposed merger.

#### Item 9.01 Financial Statements and Exhibits.

(d) Exhibits:

- 99.1 <u>Investor Presentation, dated May 14, 2024.</u>
- 104 Cover Page Interactive Data File (embedded within the Inline XBRL document).

#### SIGNATURE

Pursuant to the requirements of the Securities Exchange Act of 1934, the Registrant has duly caused this report to be signed on its behalf by the undersigned hereunto duly authorized.

DRIL-QUIP, INC.

By: /s/ James C. Webster
James C. Webster

Vice President, General Counsel and Secretary

Date: May 14, 2024



#### Disclaimer

#### Important Information and Disclaimers

This disclaimer applies to this document and the verbal or written comments of any person presenting it. This document, taken together with any such verbal or written comments, is referred to herein as the "Presenta

Historical financial results presented in this Presentation as averages or in last twelve months or annua lized forms are not necessarily indicative of results that may be expected for any future period

#### Cautionary Statement Regarding Forward-Looking Statements

Cautionary Statement Regarding Forward-Looking Statements
Statement Regarding Forward-Looking statements
This Presentation contains (orward-looking statements about Drill-Quip) or "DRQ") and Innovex Downhole Solutions, inc. ("Innovex," "INVX." "we" or "us") and their industry that involve substantial risks and uncertainties. Forward-looking statements are not statements of historical fact but instead are based on Drill-Quip's and Innovex's present beliefs and assumptions and on information currently available to them. You can identify these forward-looking statements by the use of forward-looking statements by the use of forward-looking statements by the use of forward-looking statements are not statements on the forward-looking statements are under the control of the properties of the regarded as a representation of production of the production

#### Important Information for Stockholders

In connection with the proposed merger, Dril-Quip has filed with the SEC a registration statement on Form S-4 (the "Registration Statement") that included a proxy statement/prospectus (the "Proxy Statement/Prospectus"). The information in the Registration Statement is not complete and may be changed. Dril-Quip may file other relevant documents with the SEC regarding the proposed merger. This document is not a substitute for the Proxy Statement/Prospectus or Registration Statement or any other document that Dril-Quip may file with the SEC and the Registration Statement or provise for the two two Dril-Quip stockholders in connection with the proposed merger and other matters as described in such Proxy. Statement/Prospectus, and will serve as the prospectus relating to the offer of the securities to be issued to certain of Innovex's securityholders in connection with the completion of the proposed merger. STOCKHOLDERS ARE URGED TO CAREFULLY READ THE REGISTRATION STATEMENT/PROSPECTUS (INCLUDING ALL AMENDMENTS AND SUPPLEMENTS THERETO) AND OTHER RELEVANT DOCUMENTS THAT MAY SE FILED STOCKHOLDERS ARE URGED TO CAREFULLY READ THE REGISTRATION OR VILL CONTAIN IMPORTANT INFORMATION ABOUT THE PROPOSED MERGEST, Such stockholders can obtain free copies of the Registration Statement and Proxy Statement/Prospectus and other documents containing important information about Dril-Quip, Innovex and the proposed merger, conce such documents are filed with the SEC through the website maintained by the SEC at http://www.sec.gov. Additional information is available on Dril-Quip's website, www.dril-quip.com.

#### No Offer or Solicitation

#### Participants in the Solicitation

Dril-Quip and its directors and executive officers may be deemed to be participants in the solicitation of proxies from stockholders in connection with the proposed merger, Information about Dril-Quip's directors and executive officers including a description of their interests in Dril-Quip is included in Dril-Quip's most recent Annual Report on Form 10-K (the "Annual Report"), including any information incorporated therein by reference, as filed with the SEC. To the extent that holdings of Dril-Quip's securities have changed from the annual Report"), including any information incorporated therein by reference, as filed with the SEC. To the extent that holdings of Dril-Quip's securities have changed from the annual Report, such changes have been or will be reflected on Statements of Changes in Beneficial Ownership on Form 4 filed with the SEC. Additional information regarding these persons and their interests in the proposed merger is included in the Proxy Statement/Prospectus and other relevant materials to be filed with the Proposed Merger. A list of the names of such directors and executive officers and yet of the proposed merger is or will be included in the Proxy Statement/Prospectus and other relevant materials to be filed with the SEC relating to the proposed merger.

#### Industry Information

The information contained in this Presentation is provided as at the date of this Presentation and is subject to change without notice.

#### Financial Information: Non-GAAP Financial Measures

The financial information for Innovex for the years ended December 31, 2020, 2019 and 2018 has not been audited in accordance with the standards of the Public Company Oversight Board ("PCAOB").

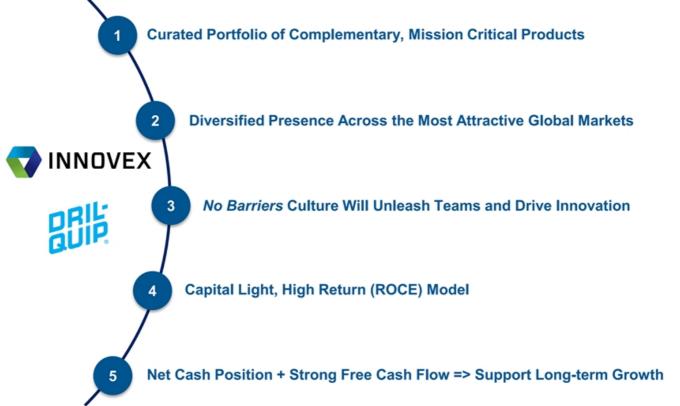
The Praintain contains both financial measures prepared and presented in accordance with GAAP. Accordingly, these measures should not be considered as a substitute for data prepared and presented in accordance with GAAP. Accordingly, these measures should not be considered as a substitute for data prepared and presented in accordance with GAAP. These non-GAAP financial measures, including Adjusted EBITDA, Adjusted EBITDA Margin, and Return on Capital Employed ("ROCE"), are or have been used by Innovex's management when evaluating results of operations and as otherwise described below. Non-GAAP financial measures should not be constituted as being more used these non-GAAP financial measures believes these non-GAAP financial measures statements with additional and useful comparisons of current results of operations with past and full-through we use or have used these non-GAAP financial measures to assess the performance of our business and for the other purposes, the use of these non-GAAP financial measures as an analytical tool has limitations, and you should not consider them in isolation, or as a substitute for analysis of our results of operations as reported in accordance with GAAP. In addition, because not all companies use identical calculations, the non-GAAP financial measures included in the Presentation may not be comparable to similarly titled measures disclosed by other companies, unduring our press or other companies. Unduring our press or other companies is more other companies and accordance with GAAP.

This Presentation contains trademarks, service marks, trade names and copyrights of Innovex, Dril-Quip and other companies, which are the property of their respective owners.



# Combination Creates Unique Energy Industrial Platform

Our VISION is to create the global leader in well-centric products and technologies through organic, customer-linked innovations and disciplined acquisitions to drive <u>absolute</u> returns for our investors



Note: Return on Capital Employed is a non-GAAP measure defined as operating profit after tax divided by average capital employed (the combined values of debt, shareholders' equity and noncontrolling interests).



# Innovex's No Barriers Culture

# No Barriers between our customers and our employees No Barriers to our ongoing success





#### Combination Delivers A Resilient Portfolio of Products With Diverse Geographic End Markets



Maintains Strong Balance Sheet: Pro Forma Net Cash as of December 31, 2023 of \$99 million<sup>2</sup>

<sup>\*</sup>Pro forma 2023 Adj. EBITDA includes \$30 million of run rate pre-tax synergies. Adj. EBITDA is a non-GAAP measure which innovex defines as net income before interest, income tax, depreciation and amortization, and other expense, net, further adjusted to exclude certain items which we believe are not reflective of ongoing performance or which are non-cash. Dril-Quip 2023 Revenue and Adj. EBITDA are pro forma for full year impact of Great North. Adj. EBITDA is a non-GAAP measure that Dril-Quip defines as net income excluding income taxes, interest income and expense, depreciation and amortization expense, stock-based compensation, non-cash game or losses from foregen currency exchanges are kell as other significant non-cash items and items that can be considered non-recurring. See appendix for reconciliation to nearest GAAP measures. I Includes anticipated distributions and excludes transaction expenses. Includes U.S. and Canada.

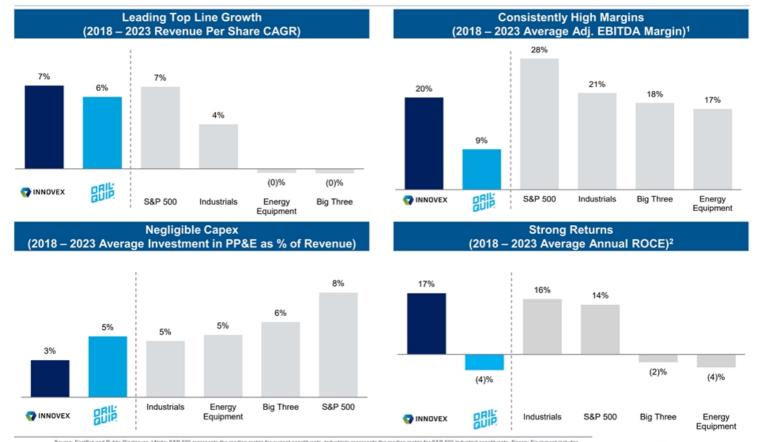


Services

74%

# Vision + Culture Will Enable Market Leading Results

#### Combined scale and shared best practices to drive step change in corporate ROCE



source: ractiset and Public Discosure, I Noise: SaP 300 represents the median metric to current constituents, incustratis represents the median intent or to SaP 300 industrial constituents. Energy Equipment includes (MCV, Champinott, Cactus Wellhead and Expro. Big 3 includes Balake Hughes, Hallburton and SLB. Innover's financials in 2018, 2019 and 2020 were subject to non-PCADB auditors. I "Ad. EBITIOA as net income before interest, income tax, depreciation and amortization, and other expense, net, further adjusted to exclude certain items which we believe not reflective of enging performance or which are non-cash. Drill Chiquip defines Adj. EBITIOA as net income excluding income taxes, interest income and expenses, depreciation and amortization and amortization expenses, stock-based compensation, non-cash gains or losses from foreign currency exchange rate changes as well as other significant non-cash items that can be considered non-recurring. \*ROCE is a non-GAAP measure defines operating profit after tax divided by average capital employed (the combined values of debt, shareholders' equity, and noncontrolling interests). Innovex 2020 ROCE excludes post 2020 audit private to public company cocurring miles developed on 4543 million.



# Dramatic Increase In Profitability and Free Cash Flow

#### Synergies drive immediate accretion; complementary portfolios provide further upside



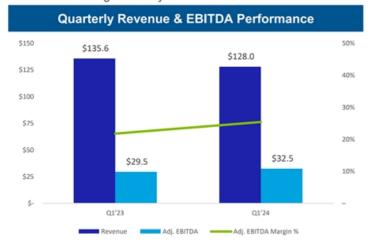
Note: Metrics include \$30 million of run rate pre-tax synergies and assume a 21% tax rate. Financial metrics exclude potential impact of purchase price adjustments. Adj. EBITDA, Adj. EBITDA Margin, and Free Cash Flow are non-GAAP measures. We define Dril-Quip and Combined Company Adj. EBITDA margin as Adj. EBITDA divided by Revenue. We define Dril-Quip and Combined Company Free Cash Flow as Cash Flow as Cash Flow from Operations less Purchase of PP&E. See appendix for reconciliation to nearest GAAP measures. | \*Dril-Quip 2023 Adj. EBITDA is proformat for full year impact of Great North.

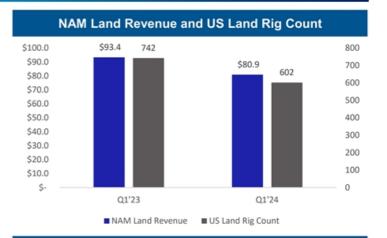


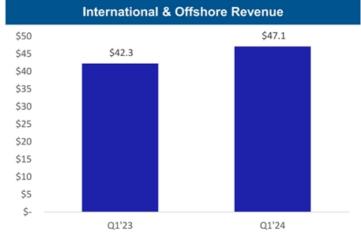
# Innovex Q1 Update

#### **Innovex Q1 Performance**

- Q1'24 total revenue \$128mm, down 6% YoY
- NAM Land revenue declined 13% YoY vs. 19% decline in US Land Rig Count
- International & Offshore revenue growth of 11% YoY due to growth in Saudi, US GOM and Brazil
- Adj. EBITDA \$32.5mm, up 10% YoY
- Adj. EBITDA margin improvement from 22% in Q1'23 to 25% in Q1'24 primarily due to improvement in manufacturing efficiency



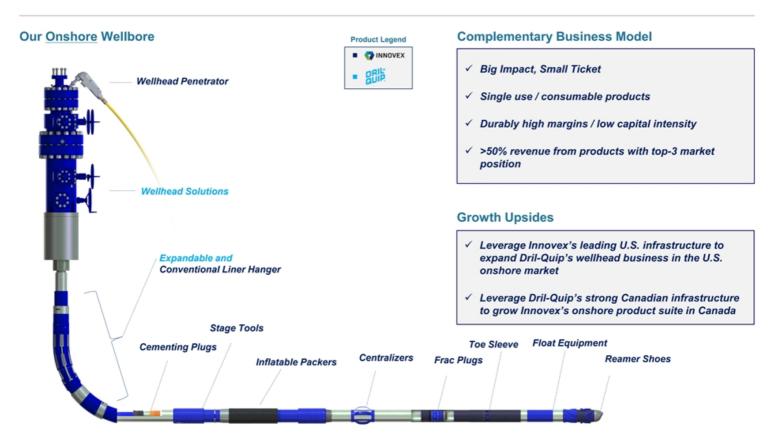






## A Complementary Portfolio of Curated, High Margin Onshore Products & Services

#### Represents ~2%1 of the cost of an average North American land well



<sup>&</sup>lt;sup>1</sup> Illustrative Permian, Delaware well via Rystad Energy, excluding facility costs



## A Complementary Portfolio of Curated, High Margin Offshore Products & Services

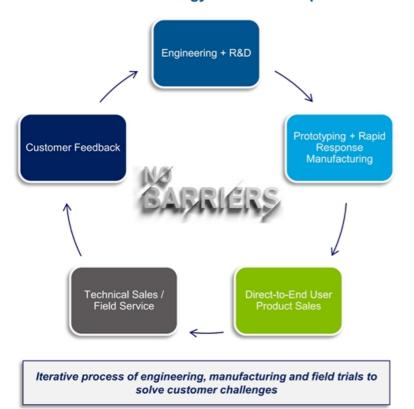
#### Core products represent ~4%1 of the cost of an average offshore well



# Magnet for Customer Led Innovation

#### Unique No Barriers culture underpins relentless, proven innovation cycle

#### The Technology Feedback Loop



#### **Recent Results of Innovation Model**







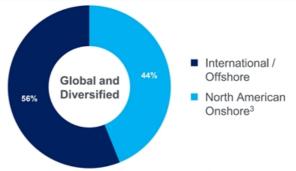
# Meaningful Opportunities for Revenue Synergies

#### Multiple ways to win across joint global footprint

#### **Commercial Synergy Opportunities**

- Increase global scale and footprint in growing markets (Saudi Arabia, Mexico, Brazil, Guyana, Namibia)
- ✓ Grow Innovex's product suite in Canada by leveraging Dril-Quip infrastructure
- Leverage Dril-Quip brand name and customer relationships in offshore / subsea market to sell Innovex products globally
- ✓ Combine Innovex product suite with Dril-Quip liner hanger offerings
- ✓ Market Dril-Quip's onshore wellheads (Great North) into U.S. market using Innovex well-established infrastructure





1 Locations do not represent an exhaustive list. 2 Drill-Quip 2023 revenue is pro forma for full year impact of Great North. 3 Includes U.S. and Canada.



# Significant Cost Synergy Opportunities

#### Meaningful value creation

Total Annual Cost Synergies: At least \$30mm, anticipate 50% realized within 12 months, 100% realized within 24 months

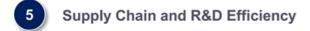


#### Opportunities Enhance Strong, Competitive Margin

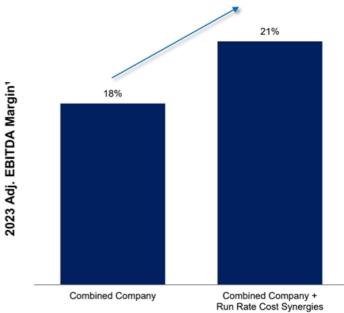










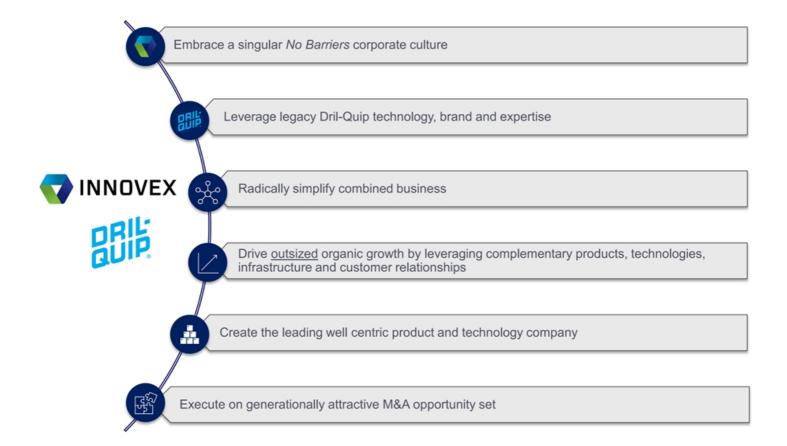


se, income tax



Note: Pro forma 2023 Adj. EBITDA includes \$30 million of run rate pre-tax synergies. Adj. EBITDA is a non-GAAP measure that we define as net income before interest expense, income tax expense, depreciation and amortization, and other expense, net, further adjusted to exclude certain items which Innovex and Dril-Quip believe are not reflective of our ongoing performance or which are non-cash in nature. See appendix for reconciliation to nearest GAAP measures. | 1 2023 Adj. EBITDA for Combined Company includes full year impact of Great North.

# Next Steps: Ignite and Invigorate the Combined Company







Appendix: Supplemental Materials

# **Key Transaction Details**

#### Transaction Structure and Pro Forma Ownership

- All-stock merger
- · Dril-Quip shareholders: ~52%
- Innovex shareholders: ~48%
- Dril-Quip expects to issue, in aggregate, ~33mm shares¹
- · 9 member Board (including CEO):
  - · 4 Independent Directors from Dril-Quip
- Board of Directors and Governance
- 4 Directors from Innovex (including 2 independents)
- John V. Lovoi (current Dril-Quip Chairman) to serve as Chairman of the combined company
- Adam Anderson (Innovex) to be CEO and Kendal Reed (Innovex) to be CFO of the combined company
- Amberjack Capital Partners agreed to certain shareholder restrictions and will have specified director nomination rights and customary registration rights

# Corporate Name and Trading Venue

- · Combined company to be named Innovex International, Inc.
- Combined company expected to trade on NYSE under new symbol INVX
- Closing and Approvals
- · Unanimously approved by the boards of directors of both companies
- Subject to Dril-Quip shareholder approval, regulatory approvals and satisfaction of other customary closing conditions
- · Expected to close in the third quarter of 2024



<sup>1</sup> Represents illustrative share issuance based on Dril-Quip's common shares, restricted shares and PSUs currently outstanding. Actual number of shares issued shall be determined at transaction close.

# Overview of Innovex Today

#### Leading provider of engineered mission critical and single use products

#### **Summary**

- Global leader in well-centric engineered products and technologies – sold products in 70 countries in 2023
- Provides mission critical products that are single use in nature
- · Proven high margin, capital-light business model
- · Diversified exposure across the well lifecycle

# 2023 Innovex Revenue by Well Lifecycle Well Construction Well Completions Well Production and Intervention

# 2023 Innovex Revenue by End Market 14% 42% 20% 24% North American Onshore¹ International / Offshore Latin America Rest of World

#### 2018 – 2023 Innovex Adjusted EBITDA<sup>2</sup> (\$mm)

Adjusted EBITDA Margin<sup>2</sup>:



1 Includes U.S. and Canada. 2 Adj. EBITDA and Adj. EBITDA Margin are non-GAAP measures. See appendix for reconciliation to nearest GAAP measures.



# Combined Net Income to Adjusted EBITDA Reconciliation

		2023		
(\$ in millions)	Dril-Quip	Innovex	Cost Synergies	Pro Forma
Net Income	\$1	\$74	\$24	\$98
(+) Net Interest Expense	(8)	6	-	(3)
(+) Income Tax Provision	13	20	6	40
(+) Depreciation and Amortization Expense	30	23	-	53
(-) Other Expense / (Income)	13 <sup>1</sup>	(2) 3	-	10
(+) EBITDA Contribution from Minority Investment	-	5	-	5
(+) Great North PF Adjustment	13	-	-	13
(+) Non-Recurring Expenses	(2) <sup>2</sup>	7 4	-	5
Adjusted EBITDA	\$59	\$132	\$30	\$221

See Disclaimer-Financial Information; Non-GAAP Financial Measures. | ¹ Includes stock-based compensation, change in fair value of earn-out liability and other expense. ² Includes restructuring, acquisition costs, gain on asset sale, and gain / loss on foreign currency. ² Primarily represents foreign currency exchange gain/loss, the elimination of earnings from minority investment, and other non-operating items. ⁴ Reflects stock-based compensation, transaction related expenses, acquisition integration expenses, and IPO preparation expenses.



# Combined Free Cash Flow Reconciliation

	2023					
(\$ in millions)	Dril-Quip	Innovex	Cost Synergies <sup>1</sup>	Pro Forma		
Cash Flow From Operating Activities	\$8	\$76	\$24	\$107		
Purchase of Property, Plant, and Equipment	(33)	(15)	-	(48)		
Free Cash Flow	(\$25)	\$60	\$24	\$59		



# Innovex Reconciliation to Non-GAAP Metrics

#### Adjusted EBITDA and Adjusted EBITDA Margin

Q1'24   2023   2022   2021   2020 <sup>2</sup>   2019 <sup>2</sup>   2018 <sup>2</sup>   (8 in millions)								
Net Income         16         74         63         10         (5)         32         35           Interest Expense         1         6         4         2         2         4         4           Income Tax Expense         5         20         10         4         2         9         (4)           Depreciation and Amortization         5         23         18         18         24         22         19           EBITDA         \$27         \$123         \$95         \$34         \$23         \$68         \$54           Other Expense, Net 1         (0)         (2)         (0)         (2)         (1)         (2)         0           Other Adjustments 3         6         12         7         9         7         5         4           Adjusted EBITDA         \$33         \$132         \$102         \$41         \$29         \$71         \$59	(\$ in millions)	Q1'24	2023	2022	2021	2020 <sup>2</sup>	20192	2018 <sup>2</sup>
Interest Expense 1 6 4 2 2 4 4 4  Income Tax Expense 5 20 10 4 2 9 (4)  Depreciation and Amortization 5 23 18 18 24 22 19  EBITDA \$27 \$123 \$95 \$34 \$23 \$68 \$54  Other Expense, Net 1 (0) (2) (0) (2) (1) (2) 0  Other Adjustments 3 6 12 7 9 7 5 4  Adjusted EBITDA \$33 \$132 \$102 \$41 \$29 \$71 \$59	Revenue	\$128	\$556	\$467	\$295	\$189	\$325	\$277
Income Tax Expense 5 20 10 4 2 9 (4)  Depreciation and Amortization 5 23 18 18 24 22 19  EBITDA \$27 \$123 \$95 \$34 \$23 \$68 \$54  Other Expense, Net 1 (0) (2) (0) (2) (1) (2) 0  Other Adjustments 3 6 12 7 9 7 5 4  Adjusted EBITDA \$33 \$132 \$102 \$41 \$29 \$71 \$59	Net Income	16	74	63	10	(5)	32	35
Depreciation and Amortization 5 23 18 18 24 22 19  EBITDA \$27 \$123 \$95 \$34 \$23 \$68 \$54  Other Expense, Net 1 (0) (2) (0) (2) (1) (2) 0  Other Adjustments 3 6 12 7 9 7 5 4  Adjusted EBITDA \$33 \$132 \$102 \$41 \$29 \$71 \$59	Interest Expense	1	6	4	2	2	4	4
EBITDA \$27 \$123 \$95 \$34 \$23 \$68 \$54  Other Expense, Net 1 (0) (2) (0) (2) (1) (2) 0  Other Adjustments 3 6 12 7 9 7 5 4  Adjusted EBITDA \$33 \$132 \$102 \$41 \$29 \$71 \$59	Income Tax Expense	5	20	10	4	2	9	(4)
Other Expense, Net <sup>1</sup> (0) (2) (0) (2) (1) (2) 0  Other Adjustments <sup>3</sup> 6 12 7 9 7 5 4  Adjusted EBITDA \$33 \$132 \$102 \$41 \$29 \$71 \$59	Depreciation and Amortization	5	23	18	18	24	22	19
Other Adjustments 3 6 12 7 9 7 5 4  Adjusted EBITDA \$33 \$132 \$102 \$41 \$29 \$71 \$59	EBITDA	\$27	\$123	\$95	\$34	\$23	\$68	\$54
Adjusted EBITDA \$33 \$132 \$102 \$41 \$29 \$71 \$59	Other Expense, Net <sup>1</sup>	(0)	(2)	(0)	(2)	(1)	(2)	0
	Other Adjustments 3	6	12	7	9	7	5	4
Adjusted EBITDA Margin 25% 24% 22% 14% 15% 22% 21%	Adjusted EBITDA	\$33	\$132	\$102	\$41	\$29	\$71	\$59
	Adjusted EBITDA Margin	25%	24%	22%	14%	15%	22%	21%

<sup>&</sup>lt;sup>1</sup> Primarily represents foreign currency exchange gain/loss, gain/loss related to disposal of assets, elimination of equity income/loss from minority investment, and other non-operating items. <sup>3</sup> 2020, 2019 and 2018 financial information has not been audited in accordance with PCAOB standards. <sup>3</sup> Represents IPO preparation costs, our percentage ownership interest in the EBITDA of our minority investment, transaction and acquisition integration expenses, and certain other non-recurring or non-cash items.



# Dril-Quip Reconciliation to Non-GAAP Metrics

#### Adjusted EBITDA and Adjusted EBITDA Margin

(\$ in millions)	2023	2022	2021	2020	2019	2018
Revenue	\$478	\$362	\$322	\$365	\$415	\$385
Net Income	1	(2)	(128)	(31)	2	(96)
Interest Expense	(8)	(4)	0	(2)	(8)	(8)
Income Tax Expense	13	6	3	(31)	9	(19)
Depreciation and Amortization	30	29	30	32	34	35
Other Expense, Net <sup>1</sup>	13	(10)	95	50	1	91
Stock Based Compensation	11	10	15	13	16	13
Adjusted EBITDA	\$59	\$30	\$15	\$32	\$54	\$17
Adjusted EBITDA Margin	12%	8%	5%	9%	13%	5%





# Innovex Reconciliation to Non-GAAP Metrics

#### **Return on Capital Employed (ROCE)**

(\$ in millions)	2023	2022	2021	<b>2020</b> <sup>2</sup>	2019 <sup>2</sup>	2018 <sup>2</sup>
Income From Operations	\$97	\$77	\$14	(\$1)	\$44	\$35
Income Tax Expense	20	10	4	2	9	(4)
Operating Profit After Tax	\$77	\$67	\$10	(\$3)	\$34	\$39
Beginning Debt	90	39	26	65	83	63
Beginning Equity	251	181	91	135	51	31
Ending Debt	51	90	39	26	65	83
Ending Equity	329	251	181	130	135	51
Average Capital Employed	\$360	\$280	\$168	\$178	\$167	\$114
ROCE	21 %	24 %	6 %	(2)% 1	21 %	34 %

<sup>&</sup>lt;sup>1</sup> 2020 ROCE excludes post 2020 audit private to public company accounting write-down of \$43 million. <sup>2</sup> 2020, 2019 and 2018 financial information has not been audited in accordance with PCAOB standards.



# Dril-Quip Reconciliation to Non-GAAP Metrics

## Return on Capital Employed (ROCE)

(\$ in millions)	2023	2022	2021	2020	2019	2018
Income From Operations	\$5	\$0	(\$125)	(\$64)	\$3	(\$123)
Income Tax Expense	13	6	3	(31)	9	(19)
Operating Profit After Tax	(\$8)	(\$6)	(\$128)	(\$32)	(\$6)	(\$103)
Beginning Debt	0	0	0	0	0	0
Beginning Equity	872	897	1,042	1,091	1,096	1,294
Ending Debt	0	0	0	0	0	0
Ending Equity	881	872	897	1,042	1,091	1,096
Average Capital Employed	\$877	\$885	\$969	\$1,066	\$1,093	\$1,195
ROCE	(1)%	(1)%	(13)%	(3)%	(1)%	(9)%

